PMEX UPDATE



Fintry Stoploss Take Profit 73.12 0.11% 74.32 - 73.84 74.96 72.84 - 72.18	0	A/TI		SELL				
73.12 0.11% 74.32 - 73.84 74.96 72.84 - 72.18	OİL	WTI		Entry	Stoploss	Take Profit		
		73.12		74.32 - 73.84	74.96	72.84 - 72.18		

The scrip is trading below its 200 DMA. The RSI resides at 38.

N ote:	GOLD		SELL				
1 US 569.9 FARSOLD	GOLD	RISK	Entry	Stoploss	Take Profit		
	2,051.25	0.44%	2062 - 2060	2,068.8	2045 - 2037		

The scrip is trading above its 200 DMA. The RSI resides at 70.

PREDIT	PLATINUM 🦲		SELL				
PLATINUM	PLATIN	RISK	Entry	Stoploss	Take Profit		
0.00000	918.5	-0.54%	927.14 - 922.31	929.07	915.86 - 913.05		

The scrip is trading above its 50 DMA. The RSI resides at 58.

COPPER	MIAICO	Sell				
COPPER	RISK	Entry	Stoploss	Take Profit		
3.83	0.20%	3.8455 - 3.8392	3.87	3.817 - 3.7981		

The scrip is trading below its 200 DMA. The RSI resides at 63.

	OW	913118	SELL				
	OVV	RISK	Entry	Stoploss	Take Profit		
3	6,210	-0.16%	36341 - 36256	36,460	36114 - 36065		


The index is trading above its 50 DMA. The RSI resides at 71.

BRENT Entry Stoploss Take Pro	
RISK Stopioss Take 110	fit
78.06 0.04% 73.7 - 73.31 74.32 72.65 - 72	.31

The scrip is trading below its 200 DMA. The RSI resides at 40.

1	GAS	W1413W	SELL				
	GAS	RISK	Entry	Stoploss	Take Profit		
(')	2.71	0.41%	2.747 - 2.726	2.80	2.669 - 2.635		

The scrip is trading above its 50 MA (4-hourly). The RSI resides at 41.



The scrip is trading above its 200 DMA. The RSI resides at 70.

	COTTON	813(18)	SELL					
(%)	COTTON	RISK	Entry	Stoploss	Take Profit			
9	78.95	0.41%	79.36 - 79.09	79.64	78.5 - 78.23			

The scrip is trading below its 200DMA. The RSI resides at 44.

1.24	S&P 500	March	SELL				
	3QP 300	RISK	Entry	Stoploss	Take Profit		
	4,567	-0.21%	4593.37 - 4579.44	4,611	4556.87 - 4544.92		

The index is trading above its 50 DMA. The RSI resides at 68.

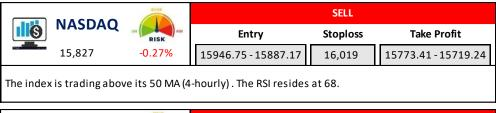
^{*} The risk meter is the graphical representation of the probability of the success of the trading signal.

PMEX UPDATE



Take Profit

146.75 - 146.37



ELID LICE	01310	SELL					
EUR-USD	RISK	Entry	Stoploss	Take Profit			
1.0843	0.06%	1.0858 - 1.0851	1.0887	1.0805 - 1.0787			
The scrip is trading above its 200 DMA. The RSI resides at 69.							

The scrip is trading below its 50 DMA. The RSI resides at 35. **SELL GBP-USD** Entry Stoploss Take Profit 1.2636 0.03% 1.2684 - 1.2656 1.2723 1.2611 - 1.2571

Entry

147.63 - 147.41

The scrip is trading above its 200 DMA. The RSI resides at 71.

USD-JPY

147.00

Major Headlines

Oil prices little changed amid OPEC+ cut doubts, Mid-East Morgan Stanley and Citigroup post gains amid market downturn tension

over voluntary output cuts by OPEC+, continued tension in the crude futures ticked down 1 cent to \$78.02 a barrel by 0402 up 5 cents at \$73.09 a barrel. Comments by Saudi Arabia's energy minister that OPEC+ production cuts could continue past the first quarter of 2024 if needed see more...

Peru's deadly gold mine attack highlights growing security risk

A dramatic and deadly attack on a gold mine in Peru on Saturday has thrown a spotlight on illegal miners and criminal gangs targeting mines, which in recent years has left scores dead and cost billions of dollars in losses see more...

In a market that largely trended downward on Monday, Oil prices were little changed on Tuesday amid uncertainty financial giants Morgan Stanley and Citigroup Inc (NYSE:C). managed to buck the trend, each marking their fourth Middle East and weak economic data from the U.S. Brent consecutive day of stock gains. While the broader market saw declines, with the S&P 500 falling 0.54% to 4,569.78 and the GMT, while U.S. West Texas Intermediate crude futures were Dow Jones Industrial Average dipping 0.11% to 36,204.44, these two firms stood out for their resilience . Morgan Stanley's shares edged up by 0.40%, closing at \$81.21, .see more...

GBP/USD Slides as US Dollar Receives a Bid on Rising Demand

GBPUSD continues to struggle hovering around the 1.2600 handle as mixed technical and a strong USD weigh on Cable. A return of safe haven demand as the week began has benefitted the US Dollar and the Dollar Index with a host, see more...

EUR/USD Forecast: Euro drops below the 20-day SMA, mixed signs

SELL

Stoploss

148.13

The EUR/USD dropped for the fourth consecutive time on Monday, falling below the 20-day Simple Moving Average (SMA). The pair found support above the 1.0800 area. The US Dollar strengthened ahead of crucial US labor market data.

The pair continues to decline as market bets suggest that the European Central Bank (ECB) will start cutting interest rates before the Federal Reserve (Fed) does. see more...

USD/JPY: Japanese Yen remains on the defensive against USD

From a technical perspective, the recent failure ahead of the 152.00 mark constituted the formation of a bearish double-top pattern on the daily chart. A subsequent break and close below the 100-day Simple Moving Average (SMA) on Friday see more.

^{*} The risk meter is the graphical representation of the probability of the success of the trading signal.

ECONOMIC CALENDAR

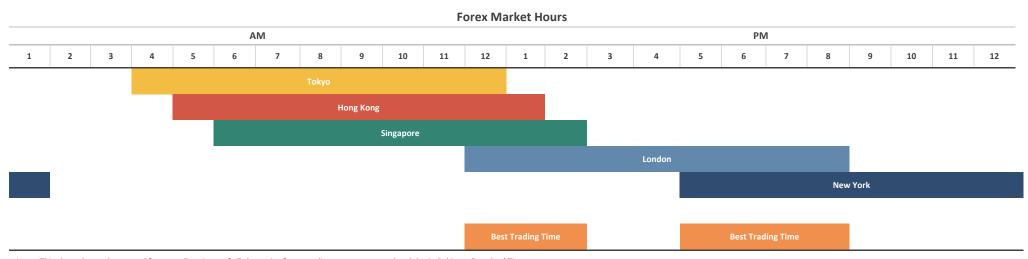


Event	Dates	Time	Currency	Importance	Actual	Forecast	Previous
S&P Global Services PMI (Nov)	5-Dec-23	9:45 AM	USD	High Volatility		50.8	50.6
ISM Non-Manufacturing PMI (Nov)	5-Dec-23	10:00 AM	USD	High Volatility		52	51.8
ISM Non-Manufacturing Prices (Nov)	5-Dec-23	10:00 AM	USD	High Volatility			58.6
JOLTs Job Openings (Oct)	5-Dec-23	10:00 AM	USD	High Volatility		9.350M	9.553M
ADP Nonfarm Employment Change (Nov)	6-Dec-23	8:15 AM	USD	High Volatility		128K	113K
Crude Oil Inventories	6-Dec-23	10:30 AM	USD	High Volatility			1.609M
Initial Jobless Claims	7-Dec-23	8:30 AM	USD	High Volatility		223K	218K
Average Hourly Earnings (MoM) (Nov)	8-Dec-23	8:30 AM	USD	High Volatility		0.3%	0%
Nonfarm Payrolls (Nov)	8-Dec-23	8:30 AM	USD	High Volatility		180K	150K
Unemployment Rate (Nov)	8-Dec-23	8:30 AM	USD	High Volatility		3.9%	4%_

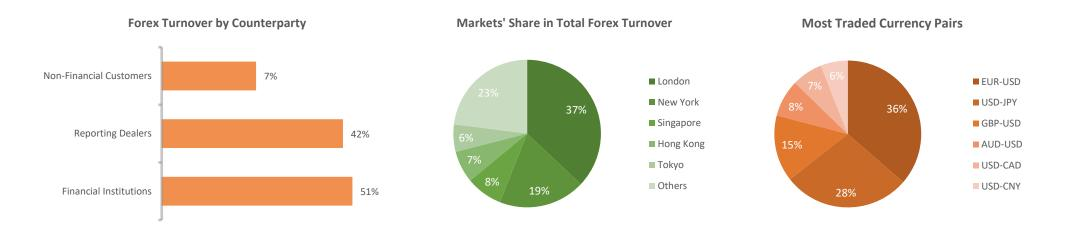
Source: Investing.com

FOREX MARKETS' STATISTICS





Note: This chart shows the normal forex trading times of all the major forex trading centers across the globe in Pakistan Standard Time.



Sources: ACPL Research, Forexmarkethours, Dailyfx, Ig

DISCLAIMER

This report has been prepared by Abbasi and Company (Private) Limited and is provided for information purposes only. Abbasi and Company (Private) Limited (ACPL) is engaged in brokerage business of commodities futures in Pakistan and to provide the trading/ execution facility on Pakistan Mercantile Exchange (PMEX). There is risk of loss in trading in derivatives (futures). The author, directors and other employees of Abbasi and Company (Private) Limited and its affiliates cannot be held responsible for any loss in trading. Futures; futures on margin carries a high level of risk and may not be suitable for all investors. The high degree of leverage can work against the investor/ traders. Before deciding to invest in Commodity derivatives, you should carefully consider your investment objectives, level of experience, and risk appetite. The possibility exists that you could sustain a loss of some or all of your initial investment and therefore you should not invest money that you cannot afford to lose. You should be aware of all the risks associated with futures trading in commodities and other financial products. We take no responsibility for any loss made in investment on any instruments through us. In any event Abbasi and Company (Private) Limited, its affiliates, agents will not be liable to anyone for any loss made or action taken for investment/ trading. Abbasi and Company (Private) Limited, its affiliates, directors and employees cannot be held responsible for any loss in trading due to any problem in connectivity; failure of system; technical problem in the software or any other reason whatever.

All the reports/ recommendations/ trading calls/ opinions are advisory in nature and contains the opinions of the author, which are not to be construed as investment advices. The author, directors and other employees of Abbasi and Company (Private) Limited and its affiliates cannot be held responsible for the accuracy of the information presented herein or for the results of the positions taken based on the opinion

Derivatives trading involve substantial risk. The valuation of the underlying may fluctuate, and as a result, clients may lose their entire original investment. In no event should the content of this research report be construed as an express or an implied promise, guarantee or implication by, or from, Abbasi and Company (Private) Limited that you will profit or that losses can, or will be, limited in any manner whatsoever. Past results are no indication of future performance. The information provided in this report is intended solely for informative purposes and is obtained from sources believed to be reliable. Information is in no way guaranteed. No guarantee of any kind is implied or possible where projections of future conditions are attempted. Investments in securities market are subject to market risks, read all the related documents carefully before investing.

All rights reserved by Abbasi and Company (Private) Limited. This report or any portion hereof may not be reproduced, distributed, or published by any person for any purpose whatsoever. Nor can it be sent to a third party without prior consent of Abbasi and Company (Private) Limited. Action could be taken for unauthorized reproduction, distribution, or publication.

The research analyst, primarily involved in the preparation of this report, certifies that (1) the views expressed in this report accurately reflect his/her personal views about the subject commodity/index /currency pair and (2) no part of his/her compensation was, is or will be directly or indirectly related to the specific recommendations or views expressed in this report.

DISCLOSURE

Following exchange rates are used to convert investment and profit values:

- USD/PKR: 284.53
- JPY/PKR: 1.92

To arrive at our Target Price, Abbasi & Company (Private) Limited uses following methods:

- Technical Analysis
- Fundamental Analysis

Furthermore, profit and returns are inclusive of all expenses including PMEX Fee, ACPL Fee & Sales Tax

RESEARCH DISSEMINATION POLICY

Abbasi & Company (Private) Limited endeavors to make all reasonable efforts to disseminate research to all eligible clients in a timely manner through either physical or electronic distribution such as email, fax mail etc. Nevertheless, all clients may not receive the material at the same time.

PREPARED BY

Haroon Abdul Razzaq Phone: (+92) 42 38302028 Ext: 116

Email: haroon@abbasiandcompany.com

RESEARCH DEPARTMENT

6 - Shadman, Lahore Phone: (+92) 42 38302028; Ext: 116, 117 Email: research@abbasiandcompany.com web: www.abbasiandcompany.com

HEAD OFFICE

6 - Shadman, Lahore Phone: (+92) 42 38302028 Email: support@abbasiandcompany.com web: www.abbasiandcompany.com